

# Self-Propelled Articulating Booms

ZX<sup>™</sup>-135/70

## Specifications

Model	ZX-135/70	
Measurements	Metric	US
Working height maximum*	43.15 m	141 ft
Platform height maximum	41.15 m	135 ft
Horizontal reach max - riser extended	18.03 m	59 ft 2 in
Horizontal reach max - riser retracted	21.26 m	69 ft 9 in
Up and over clearance maximum -		
riser extended	23.01 m	75 ft 6 in
riser retracted	9.91 m	32 ft 6 in
Below ground reach	5.87 m	19 ft 3 in
▲ Platform length	0.91 m	3 ft
A Platform width	2.44 m	8 ft
A Height - stowed	3.07 m	10 ft 1 in
▲ Length - stowed	12.93 m	42 ft 5 in
▲ Width - axles extended	5.03 m	16 ft 6 in
Width - axles retracted	2.49 m	8 ft 2 in
▲ Wheelbase - axles extended	4.72 m	15 ft 6 in
Wheelbase - axles retracted	5.03 m	16 ft 6 in
♠ Ground clearance - center	0.38 m	1 ft 3 in

## **Productivity**

Lift capacity	272 kg	600 lbs
Platform rotation	160°	
Vertical jib rotation	110°	
Turntable rotation	360° continuous	
Turntable tailswing - axles extended riser up	0.79 m	2 ft 7 in
Turntable tailswing - riser down	4.27 m	14 ft
Drive speed - stowed	4.5 km/h	2.8 mph
Drive speed - raised	1.1 km/h	0.7 mph
Lift speed to full height	96 sec	
Gradeability - stowed**	45%	
Inside turning radius - axles extended	3.02 m	9 ft 11 in
Inside turning radius - axles retracted	6.27 m	20 ft 7 in
Outside turning radius - axles extended	7.34 m	24 ft 1 in
Outside turning radius - axles retracted	8.56 m	28 ft 1 in
Controls	12 V DC proportional	
Tyres	445D50/710 18 ply foam-filled	

## Power

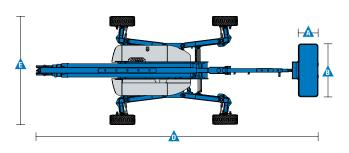
Power source	Deutz Diesel TD 2011 L04i 4-cylinde	er turbo diesel, 74 hp (55 kW)
Auxiliary power unit	12 V DC	
Hydraulic tank capacity	246.1 L	65 gal
Fuel tank capacity	151.4 L	40 gal

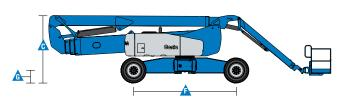
## Weight\*\*\*

20,267 kg	44,681 lbs

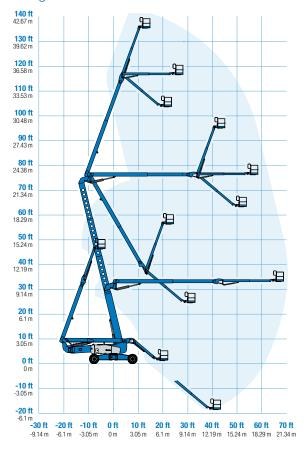
## Standards Compliance

AS 1418.10





## Range Of Motion ZX-135/70



- \* The metric equivalent of working height adds 2 m to platform height. U.S. adds 6 ft to platform height.

  \*\*\* Gradeability applies to driving on slopes. See operator's manual for details regarding slope ratings.

  \*\*\* Weight will vary depending on options and/or country standards.



## Self-Propelled Articulating Booms

7X<sup>™</sup>-135/70

## **Features**

## Standard Features

#### Measurements

- 43.15 m (141 ft) working height
- 21.26 m (69 ft 9 in) horizontal reach
- 23.01 m (75 ft 6 in) up and over clearance Engine protection package
- Up to 272 kg (600 lbs) lift capacity

## **Productivity**

- 2.44 m (8 ft) steel platform
- Xchassis™ extendable axles
- 3.66 to 6.10 m (12 to 20 ft) Jib-Extend™
- Self-leveling platform
- 4WD (standard)
- 4WS (standard)
- Extra-wide rough terrain foam-filled tyres
- Hydraulic platform rotation
- Fully proportional joystick controls
- On board full diagnostics and engine monitoring display
- ALC 1000 electronic control system
- Hydraulic oil cooler
- Drive enable
- Horn
- Hour meter
- Tilt alarm
- Descent, motion, & travel alarms
- 360° continuous turntable rotation
- Four wheel high angle steer
- Four steering modes: front, rear, crab and coordinated
- · Four wheel brakes
- Full-time positive traction 4WD
- Adjustable foot switch timeout
- Two speed wheel motors
- Configurable controls to limit lift height to 27.74 m (91 ft)
- Engine status display
- Thumb rocker steer
- Dual flashing beacons
- Lockable platform control box covers
- Platform overload system

#### Power

- · All engines are emissions compliant
- 12 V DC auxiliary power
- Deutz intake air heater
- Swing out engine tray
- Deutz turbo diesel, 74 hp (55 kW)



## **Options & Accessories**

## **Productivity Options**

- Half-mesh platform inserts with swing gate
- Air line to platform
- Biodegradable hydraulic oil
- Hostile environment kit
- · Deluxe hostile environment kit
- Work light package

## **Power Options**

- 7 kVA hydraulic generator (240 V / 50 Hz)
- Cold weather packages
- 240 V power to platform

**Auckland Head Office** 

6-10 Parkway Drive, Mairangi Bay, Auckland Phone: (+64) 09 443 2436 Email: sales@yrco.co.nz

Auckland, Mt Wellington

20L Sylvia Park Road, Mt Wellington, Auckland Phone: (+64) 09 553 5470 Email: salesmtwell@yrco.co.nz Wellington

8 Broken Hill Road, Porirua, Wellington Phone: (+64) 04 212 2456 Email: saleswell@yrco.co.nz Christchurch

20 Nga Mahi Road, Sockburn, Christchurch Phone: (+64) 03 341 6923 Email: saleschch@yrco.co.nz



Effective Date: June, 2013. Product specifications and prices are subject to change without notice or obligation. The photographs and/or drawings in this document are for illustrative purposes only. Refer to the appropriate Operator's Manual for instructions on the proper use of this equipment. Failure to follow the appropriate Operator's Manual when using our equipment or to otherwise act irresponsibly may result in serious injury or death. The only warranty applicable to our equipment is the standard written warranty applicable to the particular product and sale and we make no other warranty, express or implied. Products and services listed may be trademarks, service marks or trade names of Terex Corporation and/or their