ELECTRIC ARTICULATING BOOM LIFTS

AB16EJ PLUS (AB520EJ PLUS)

Compliant with CE/AS/CSA/EAC standards



PRODUCT HIGHLIGHTS

Excellent Rough Terrain Performance

- Smooth off-road and quiet indoor and outdoor operation
- 4WD, 40% gradeability
- Standard active oscillating function, excellent terrain ability

Optimal Safety and Reliability

- 5 inch smart display for easy machine status and fault diagnosis
- Auxiliary power system, electrical emergency lowering
- Rexroth controller complies with ISO13849 standard
- Both main boom and secondly boom are equipped with dual channel angle sensors

Best Productivity and Easy Maintenance

- ■Triple load capacity of 250kg/340kg/454kg, max platform occupants up to 3 persons
- Standard AGM maintenance free battery minimizes maintenance cost as well as providing long working endurance
- AC brushless lift motor, maintenance free



Standard Features		
Active oscillating function	5-in display screen	4WD × 2WS
Proportional control	Automotive-grade sleeves for all pipes	Emergency lowering system
Hydraulic platform leveling	Max tilt rating to 5°	Weighing system
Tilt protection system	Horn & buzzer	Emergency stop system
Flashing beacon	Footswitch	Fault diagnosis system
Foam-filled non-marking tires	1.83m(6') platform	Manual storage box
	Options & Accessories	
AC power to platform	Platform work light	
1.83m(8') platform with swinging gate		
1.45m (4'9") platform		
Glazier kit(for platform with swinging gate)		



AB16EJ PLUS (AB520EJ PLUS)

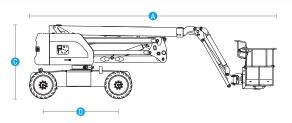
Compliant with CE/AS/CSA/EAC standards

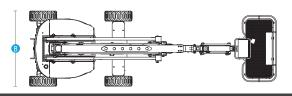
Model	AB16EJ Plus (AB520EJ Plus)	
Dimensions		
Max Platform Height	15.8 m(51'10")	
Max Working Height	17.8 m(58'5")	
Max Horizontal Reach(250kg/340kg/454kg)	9 m/8.1 m/7 m(29'6"/26'7"/23')	
Max Up and Over Clearance	7.9 m(25'11")	
A Stowed Length	7.6 m(24'11")	
B Stowed Width	2.3 m(7'7")	
C Stowed Height	2.25 m(7'5")	
Stowed Length (Transport)	6.1 m(20')	
Stowed Width (Transport)	2.3 m(7'7")	
Stowed Height (Transport)	3.1 m(10'2")	
D Wheelbase	2.3 m(7'7")	
Ground Clearance	0.37 m(1'3")	
Platform Dimensions (L×W×H)	$1.83 \text{ m} \times 0.85 \text{ m} \times 1.1 \text{ m} (6' \times 2'9'' \times 3'7'')$	
	Performance	
Max Platform Capacity (Unrestricted/Restricted/Restricted)	250 kg/340 kg/454 kg (551 lbs/750 lbs/1000 lbs)	
Max Platform Occupants (Unrestricted/Restricted)	2 persons/3 persons	
Drive Speed (Stowed)	5.5 km/h (3.4 mph)	
Drive Speed (Raised)	1.1 km/h (0.68 mph)	
Gradeability	40%	
Turntable Rotation	355°/ Non-continuous	
Platform Rotation	180°	
Tilt Rating	5°	
Turning Radius (Inside/Outside)	1.8 m/4.78 (5'11"/15'8")	
Turntable Tail-Swing	0.3 m (12")	
Max Allowable Side Force	400 N (90 lbf)	
Max Allowable Wind Speed	12.5 m/s (28 mph)	
Tire Spec/Type	33 × 12 D610 (Foam-filled)	
	Power	
Drive × Steer	4WD × 2WS	
Batteries	48 V, 390 Ah (lead acid battery)	
Hydraulic Tank Capacity	64 L (14 gal (UK)/17 gal (US))	
System Voltage	12V DC	

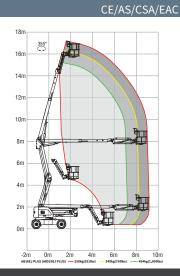
Weight

7,750 kg (17,086 lbs)

Standards Compliance









Weight